

6 GHz | FAKRA Male

Electrical specifications

Temperature [°C]	-45°+100°	
Current Internal [A]	3	
Current Circular [A]	10	
Impedance [Ohm]	50	
Frequency [GHz]	6	

Mechanical specifications

	Signal	Ground
Preload (cN)	110	500
Spring force at nt (cN ±20%)	150	665
Nominal travel (mm)	1.0	2.0
Maximum travel (mm)	1.3	3.0

Materials and plating

Contact Signal	BeCu	gold plated
Contact Ground	Brass	gold plated
Barrel	Brass	gold plated
Spring SIGNAL	Spring steel	gold plated
Spring GROUND	Stainless steel	unplated
Receptacle	Brass	gold plated

Accessories

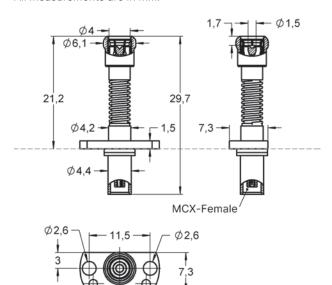
1037622	F08305B150G150	Inner pin
1035933	FZWZ-005	Assembly tool
Interface	MCX Female	see page 130

Order code Product name

1037623 HF66FAKRAm016G775MCXfF

Series drawing

All measurements are in mm.



Radio Frequency perfomance

Typical insertion loss	DC up to 3 GHz	3 GHz up to 6 GHz
Maximum	0.40 dB	0.60 dB
Typical return loss	DC up to 10 GHz	3 GHz up to 20 GHz
Minimum	17 dB	12 dB



6 GHz | U.FL Male

Electrical specifications

Temperature [°C]	-45°+100°	
Current Internal [A]	0.1	
Current Circular [A]	0.5	
Impedance [Ohm]	50	
Frequency [GHz]	6	

Mechanical specifications

	Signal	Ground
Preload (cN)	95	280
Spring force at nt (cN ±20%)	120	420
Nominal travel (mm)	0.5	1.5
Maximum travel (mm)	0.8	2.2

Materials and plating

Contact Signal	BeCu	gold plated
Contact Ground	BeCu	gold plated
Barrel	Brass	gold plated
Spring SIGNAL	Spring steel	gold plated
Spring GROUND	Stainless steel	unplated
Flange	Brass	nickel plated

Accessories

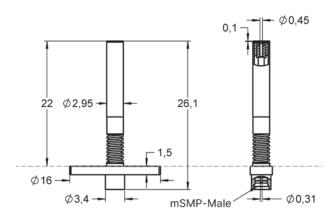
Interface	mSMP Male	see page 128

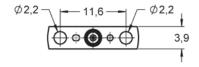
Order code Product name

1024470 HF66MHF/UFL016G540MSMPmF

Series drawing

All measurements are in mm.





Radio Frequency perfomance

Typical insertion loss	DC up to 3 GHz	3 GHz up to 6 GHz
Maximum	0.4 dB	0.7 dB
Typical return loss	DC up to 3 GHz	3 GHz up to 6 GHz
Minimum	20 dB	14 dB



HF66 8 GHz | U.FL Male

Electrical specifications

Temperature [°C]	-45°+100°	
Current Internal [A]	1	
Current Circular [A]	5	
Impedance [Ohm]	50	
Frequency [GHz]	8	

Mechanical specifications

	Signal	Ground
Preload (cN)	95	300
Spring force at nt (cN ±20%)	120	540
Nominal travel (mm)	0.5	1.0
Maximum travel (mm)	0.9	1.7

Materials and plating

Contact Signal	BeCu	gold plated
Contact Ground	BeCu	gold plated
Barrel	Brass	gold plated
Spring SIGNAL	Spring steel	gold plated
Spring GROUND	Stainless steel	unplated
Flange	Brass	nickel plated

Accessories

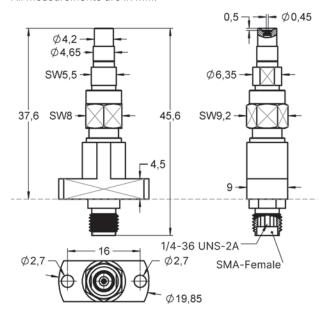
Interface	SMA Female	see page 130
IIICITACC	SIVIA I CITICIC	acc page 100

Order code Product name

1036633 HF66UFL018G620SMAfF

Series drawing

All measurements are in mm.





6 GHz | MHF4 / HSC

Electrical specifications

Temperature [°C]	-45°+100°	
Current Internal [A]	1	
Current CIRCULAR [A]	5	
Impedance [Ohm]	50	
Frequency [GHz]	6	

Mechanical specifications

	Signal	Ground
Preload (cN)	95	240
Spring force at nt (cN ±20%)	120	360
Nominal travel (mm)	0.5	2.0
Maximum travel (mm)	0.8	3.0

Materials and plating

Contact Signal	BeCu	gold plated
Contact Ground	BeCu	gold plated
Barrel	Brass	gold plated
Spring SIGNAL	Spring steel	gold plated
Spring GROUND	Stainless steel	unplated
Flange	Brass	nickel plated

Accessories

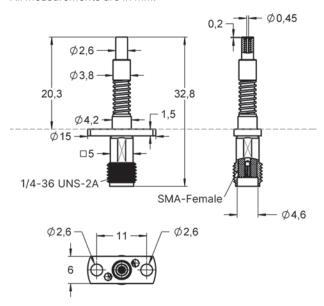
	01445	400
Interface	SMA Female	see page 130

Order code Product name

1024464 HF66HSC016G480SMAfF

Series drawing

All measurements are in mm.



Radio Frequency perfomance

Typical insertion loss	DC up to 3 GHz	3 GHz up to 6 GHz
Maximum	0.4 dB	0.6 dB
Typical return loss	DC up to 3 GHz	3 GHz up to 6 GHz
Minimum	19 dB	16 dB



HF66 6 GHz | HSC

Electrical specifications

Temperature [°C]	-45°+100°	
Current Internal [A]	1	
Current Circular [A]	5	
Impedance [Ohm]	50	
Frequency [GHz]	6	

Mechanical specifications

	Signal	Ground
Preload (cN)	95	240
Spring force at nt (cN ±20%)	120	360
Nominal travel (mm)	0.5	2.0
Maximum travel (mm)	0.8	3.0

Materials and plating

Contact Signal	BeCu	gold plated
Contact Ground	BeCu	gold plated
Barrel	Brass	gold plated
Spring SIGNAL	Spring steel	gold plated
Spring GROUND	Stainless steel	unplated
Flange	Brass	nickel plated

Accessories

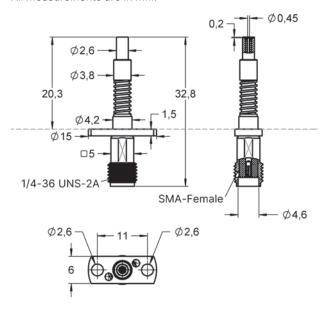
Interface	SMA Female	coo paga 120
IIIterrace	SIVIA I EIIIale	see page 130

Order code Product name

1024464 HF66HSC016G480SMAfF

Series drawing

All measurements are in mm.



Radio Frequency perfomance

Typical insertion loss	DC up to 3 GHz	3 GHz up to 6 GHz
Maximum	0.4 dB	0.6 dB
Typical return loss	DC up to 3 GHz	3 GHz up to 6 GHz
Minimum	19 dB	16 dB



6 GHz | SWD / SWF / SWG

Electrical specifications

Temperature [°C]	-45°+100°	
Current Internal [A]	0.1	
Current Circular [A]	0.5	
Impedance [Ohm]	50	
Frequency [GHz]	6	

Mechanical specifications

	Signal	Ground
Preload (cN)	120	240
Spring force at nt (cN ±20%)	210	450
Nominal travel (mm)	2.0	2.0
Maximum travel (mm)	3.0	4.5

Materials and plating

Contact Signal	Brass	gold plated
Contact Ground	Brass	gold plated
Barrel	BeCu	gold plated
Spring SIGNAL	Spring steel	silver plated
Spring GROUND	Stainless steel	unplated
Flange	Brass	nickel plated

Accessories

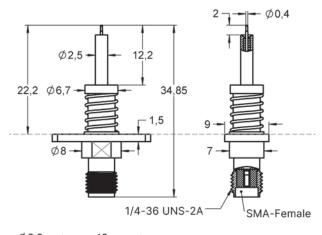
Interface	SMA Female	see page 130
IIICIIIGC	OIVI/ (I CITICIC	occ page 100

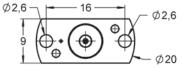
Order code Product name

1024469 HF66SWD/F/G016G660SMAfF

Series drawing

All measurements are in mm.





Radio Frequency perfomance

Typical insertion loss	DC up to 3 GHz	3 GHz up to 6 GHz
Maximum	0.4 dB	0.6 dB
Typical return loss	DC up to 3 GHz	3 GHz up to 6 GHz
Minimum	21 dB	13 dB



HF66 6 GHz | SWF

Electrical specifications

Temperature [°C]	-45°+100°	
Current Internal [A]	0.1	
Current Circular [A]	0.5	
Impedance [Ohm]	50	
Frequency [GHz]	6	

Mechanical specifications

	Signal	Ground
Preload (cN)	110	120
Spring force at nt (cN ±20%)	180	240
Nominal travel (mm)	0.8	2.2
Maximum travel (mm)	3.3	4.0

Materials and plating

Contact Signal	Brass	gold plated
Contact Ground	Brass	gold plated
Barrel	Brass	gold plated
Spring SIGNAL	Spring steel	gold plated
Spring GROUND	Spring steel	gold plated
Flange	Brass	nickel plated

Accessories

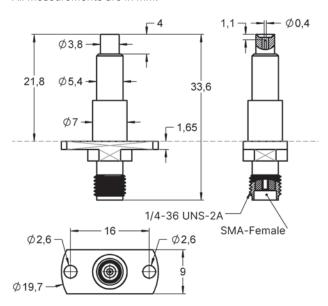
Interface	SMA Female	see page 130
IIILEITACE	SIVIA I EIIIalE	see page 130

Order code Product name

1029250 HF66SWF016G420SMAfF

Series drawing

All measurements are in mm.



Radio Frequency perfomance

Typical insertion loss	DC up to 3 GHz	3 GHz up to 6 GHz
Maximum	0.5 dB	0.7 dB
Typical return loss	DC up to 3 GHz	3 GHz up to 6 GHz
Minimum	12 dB	10 dB



6 GHz | SWG

Electrical specifications

Temperature [°C]	-45°+100°	
Current Internal [A]	0.1	
Current Circular [A]	0.5	
Impedance [Ohm]	50	
Frequency [GHz]	6	

Mechanical specifications

	Signal	Ground
Preload (cN)	95	140
Spring force at nt (cN ±20%)	120	220
Nominal travel (mm)	0.5	1.5
Maximum travel (mm)	1.5	1.8

Materials and plating

Contact Signal	BeCu	gold plated
Contact Ground	Brass	gold plated
Barrel	Brass	gold plated
Spring SIGNAL	Spring steel	gold plated
Spring GROUND	Stainless steel	unplated
Flange	Brass	nickel plated

Accessories

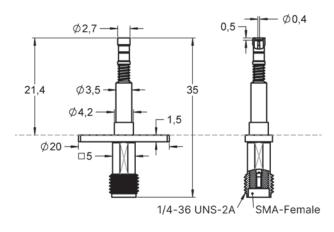
Interface	SMA Female	see page 130
IIICITACC	SIVIA I CITICIC	see page 100

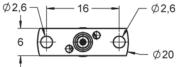
Order code Product name

1024463 HF66SWG016G340SMAfF

Series drawing

All measurements are in mm.





Radio Frequency perfomance

Typical insertion loss	DC up to 3 GHz	3 GHz up to 6 GHz
Maximum	0.6 dB	0.8 dB
Typical return loss	DC up to 3 GHz	3 GHz up to 6 GHz
Minimum	18 dB	14 dB



HF66 6 GHz | SWG

Electrical specifications

Temperature [°C]	-45°+100°	
Current Internal [A]	0.1	
Current Circular [A]	0.5	
Impedance [Ohm]	50	
Frequency [GHz]	6	

Mechanical specifications

	Signal	Ground
Preload (cN)	100	220
Spring force at nt (cN ±20%)	120	400
Nominal travel (mm)	0.3	0.8
Maximum travel (mm)	1.1	1.5

Materials and plating

Contact Signal	BeCu	gold plated
Contact Ground	Brass	gold plated
Barrel	BeCu	gold plated
Spring SIGNAL	Spring steel	gold plated
Spring Ground	Spring steel	gold plated
Flange	Brass	gold plated

Accessories

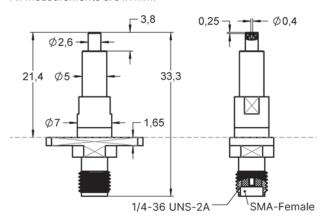
Interface	SMA Female	see page 130

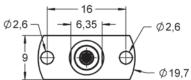
Order code Product name

1105636 HF66SWG016G520SMAfF

Series drawing

All measurements are in mm.







6 GHz | SWJ

Electrical specifications

Temperature [°C]	-45°+100°	
Current Internal [A]	0.1	
Current Circular [A]	0.5	
Impedance [Ohm]	50	
Frequency [GHz]	6	

Mechanical specifications

	Signal	Ground
Preload (cN)	95	150
Spring force at nt (cN ±20%)	120	420
Nominal travel (mm)	0.5	2.2
Maximum travel (mm)	0.8	3.0

Materials and plating

Contact Signal	BeCu	gold plated
Contact Ground	Brass	gold plated
Barrel	Brass	gold plated
Spring SIGNAL	Spring steel	gold plated
Spring GROUND	Stainless steel	unplated
Flange	Brass	nickel plated

Accessories

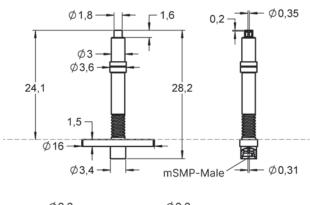
Interface	mSMP Male	see page 128
iiiteiiace	IIISIVIF IVIAIE	see page 120

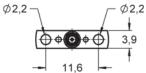
Order code Product name

1024455 HF66SWJ016G540MSMPmF

Series drawing

All measurements are in mm.





Radio Frequency perfomance

Typical insertion loss	DC up to 3 GHz	3 GHz up to 6 GHz
Maximum	0.4 dB	0.6 dB
Typical return loss	DC up to 3 GHz	3 GHz up to 6 GHz
Minimum	22 dB	16 dB



6.5 GHz | SWJ

Electrical specifications

Temperature [°C]	-45°+100°	
Current Internal [A]	0.1	
Current Circular [A]	0.5	
Impedance [Ohm]	50	
Frequency [GHz]	6.5	

Mechanical specifications

	Signal	Ground
Preload (cN)	95	190
Spring force at nt (cN ±20%)	120	500
Nominal travel (mm)	0.5	3.2
Maximum travel (mm)	0.8	3.9

Materials and plating

Contact Signal	BeCu	gold plated
Contact Ground	Brass	gold plated
Barrel	Brass	gold plated
Spring SIGNAL	Spring steel	gold plated
Spring GROUND	Stainless steel	unplated
Flange	Brass	nickel plated

Accessories

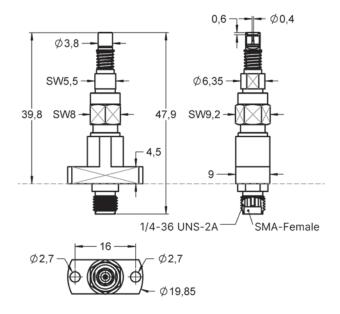
Interface	SMA Female	see page 130
IIICIIacc	OWN CHAR	see page 100

Order code Product name

1042572 HF66SWJ016.5G620SMAfF

Series drawing

All measurements are in mm.



Radio Frequency perfomance

Typical insertion loss	DC up to 3 GHz	3 GHz up to 6 GHz
Maximum	0.4 dB	0.6 dB
Typical return loss	DC up to 3 GHz	3 GHz up to 6 GHz
Minimum	22 dB	16 dB



HF66 6.5 GHz | JSC

Electrical specifications

Temperature [°C]	-45°+100°	
Current Internal [A]	0.1	
Current Circular [A]	0.5	
Impedance [Ohm]	50	
Frequency [GHz]	6	

Mechanical specifications

	Signal	Ground
Preload (cN)	95	280
Spring force at nt (cN ±20%)	120	420
Nominal travel (mm)	0.5	1.5
Maximum travel (mm)	0.8	2.2

Materials and plating

Contact Signal	BeCu	gold plated
Contact Ground	Brass	gold plated
Barrel	Brass	gold plated
Spring SIGNAL	Spring steel	gold plated
Spring GROUND	Stainless steel	unplated

Accessories

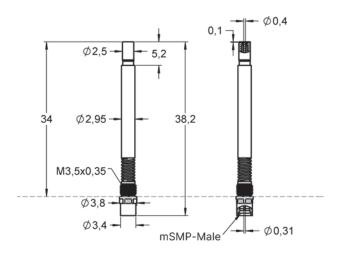
Interface	mSMP Male	see page 128
11110111400	momm maio	000 page 120

Order code Product name

1024458 HF66JSC016G640MSMPmS

Series drawing

All measurements are in mm.



Radio Frequency perfomance

Typical insertion loss	DC up to 3 GHz	3 GHz up to 6 GHz
Maximum	0.5 dB	0.7 dB
Typical return loss	DC up to 3 GHz	3 GHz up to 6 GHz
Minimum	18 dB	13 dB



HF66 6 GHz | JSC

Electrical specifications

Temperature [°C]	-45°+100°	
Current Internal [A]	0.1	
Current Circular [A]	0.5	
Impedance [Ohm]	50	
Frequency [GHz]	6	

Mechanical specifications

	Signal	Ground
Preload (cN)	95	190
Spring force at nt (cN ±20%)	120	500
Nominal travel (mm)	0.5	3.2
Maximum travel (mm)	0.8	3.9

Materials and plating

Contact Signal	BeCu	gold plated
Contact Ground	Brass	gold plated
Barrel	Brass	gold plated
Spring SIGNAL	Spring steel	gold plated
Spring Ground	Stainless steel	unplated

Accessories

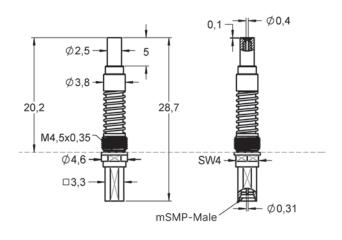
Interface	mSMP Male	see page 128

Order code Product name

1024466 HF66JSC016G480MSMPmS

Series drawing

All measurements are in mm.





Radio Frequency perfomance

Typical insertion loss	DC up to 3 GHz	3 GHz up to 6 GHz
Maximum	0.4 dB	0.7 dB
Typical return loss	DC up to 3 GHz	3 GHz up to 6 GHz
Minimum	20 dB	14 dB



6 GHz | JSC

Electrical specifications

Temperature [°C]	-45°+100°	
Current Internal [A]	0.1	
Current Circular [A]	0.5	
Impedance [Ohm]	50	
Frequency [GHz]	6	

Mechanical specifications

	Signal	Ground
Preload (cN)	95	240
Spring force at nt (cN ±20%)	120	360
Nominal travel (mm)	0.5	2.0
Maximum travel (mm)	0.8	3.0

Materials and plating

Contact Signal	BeCu	gold plated
Contact Ground	Brass	gold plated
Barrel	Brass	gold plated
Spring SIGNAL	Spring steel	gold plated
Spring Ground	Stainless steel	latad
Opining Oncome	Stallilless steel	unplated

Accessories

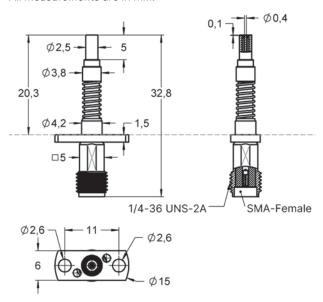
Interface	SMA Female	see page 130
IIILEITACE	SIVIA I EIIIalE	see page 130

Order code Product name

1024468 HF66JSC016G480SMAfF

Series drawing

All measurements are in mm.



Radio Frequency perfomance

Typical insertion loss	DC up to 3 GHz	3 GHz up to 6 GHz
Maximum	0.4 dB	0.6 dB
Typical return loss	DC up to 3 GHz	3 GHz up to 6 GHz
Minimum	19 dB	16 dB



6 GHz | SWH

Electrical specifications

Temperature [°C]	-45°+100°
Current Internal [A]	0.1
Current Circular [A]	0.5
Impedance [Ohm]	50
Frequency [GHz]	6

Mechanical specifications

	Signal	Ground
Preload (cN)	95	240
Spring force at nt (cN ±20%)	120	360
Nominal travel (mm)	0.5	2.0
Maximum travel (mm)	0.8	3.0

Materials and plating

Contact Signal	BeCu	gold plated
Contact Ground	Brass	gold plated
Barrel	Brass	gold plated
Spring SIGNAL	Spring steel	gold plated
Spring Ground	Stainless steel	unplated

Accessories

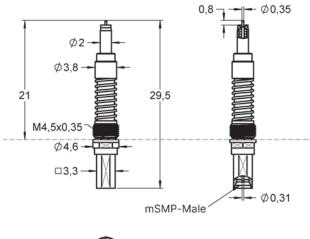
Interface mSMP Male see page 12	ale see page 128
---------------------------------	------------------

Order code Product name

1024465 HF66SWH016G480MSMPmS

Series drawing

All measurements are in mm.





Radio Frequency perfomance

Typical insertion loss	DC up to 3 GHz	3 GHz up to 6 GHz
Maximum	0.4 dB	0.7 dB
Typical return loss	DC up to 3 GHz	3 GHz up to 6 GHz
Minimum	20 dB	14 dB



HF66 6 GHz | KSC

Electrical specifications

Temperature [°C]	-45°+100°	
Current Internal [A]	0.1	
Current Circular [A]	0.5	
Impedance [Ohm]	50	
Frequency [GHz]	6	

Mechanical specifications

	Signal	Ground
Preload (cN)	95	150
Spring force at nt (cN ±20%)	120	420
Nominal travel (mm)	0.5	2.0
Maximum travel (mm)	0.8	2.7

Materials and plating

Contact Signal	BeCu	gold plated
Contact Ground	Brass	gold plated
Barrel	Brass	gold plated
Spring SIGNAL	Spring steel	gold plated
Spring GROUND	Stainless steel	unplated
Flange	Brass	nickel plated

Accessories

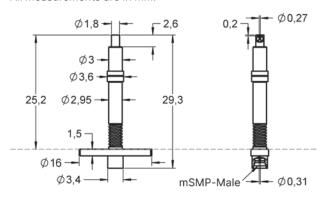
Interface	mSMP Male	coo paga 120
IIILEITACE	IIISIVIF IVIAIE	see page 128

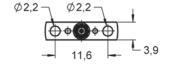
Order code Product name

1024461 HF66KSC016G540MSMPmF

Series drawing

All measurements are in mm.





Radio Frequency perfomance

Typical insertion loss	DC up to 3 GHz	3 GHz up to 6 GHz
Maximum	0.4 dB	0.6 dB
Typical return loss	DC up to 3 GHz	3 GHz up to 6 GHz
Minimum	22 dB	16 dB



6 GHz | KSC

Electrical specifications

Temperature [°C]	-45°+100°	
Current Internal [A]	0.1	
Current Circular [A]	0.5	
Impedance [Ohm]	50	
Frequency [GHz]	6	

Mechanical specifications

	Signal	Ground
Preload (cN)	95	240
Spring force at nt (cN ±20%)	120	360
Nominal travel (mm)	0.5	2.0
Maximum travel (mm)	0.8	3.0

Materials and plating

Contact Signal	BeCu	gold plated
Contact Ground	Brass	gold plated
Barrel	Brass	gold plated
Spring SIGNAL	Spring steel	gold plated
Spring GROUND	Stainless steel	unplated

Accessories

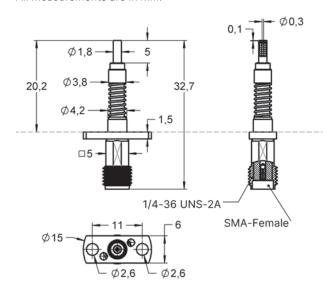
Interface	SMA Female	coo paga 120
IIIterrace	SIVIA I EIIIale	see page 130

Order code Product name

1024459 HF66KSC016G480SMAfF

Series drawing

All measurements are in mm.



Radio Frequency perfomance

Typical insertion loss	DC up to 3 GHz	3 GHz up to 6 GHz
Maximum	0.4 dB	0.6 dB
Typical return loss	DC up to 3 GHz	3 GHz up to 6 GHz
Minimum	18 dB	15 dB



HF66 6 GHz | LSC

Electrical specifications

Temperature [°C]	-45°+100°	
Current Internal [A]	0.1	
Current Circular [A]	0.5	
Impedance [Ohm]	50	
Frequency [GHz]	6	

Mechanical specifications

	Signal	Ground
Preload (cN)	95	280
Spring force at nt (cN ±20%)	120	420
Nominal travel (mm)	0.5	1.5
Maximum travel (mm)	0.8	2.2

Materials and plating

Contact Signal	BeCu	gold plated
Contact Ground	Brass	gold plated
Barrel	Brass	gold plated
Spring SIGNAL	Spring steel	gold plated
Spring GROUND	Stainless steel	unplated
Flange	Brass	nickel plated

Accessories

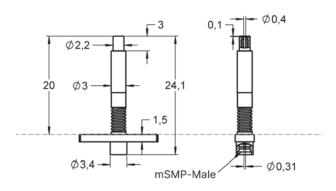
Interface	mSMP Male	see page 128

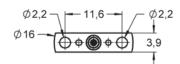
Order code Product name

1024460 HF66LSC016G540MSMPmF

Series drawing

All measurements are in mm.





Radio Frequency perfomance

Typical insertion loss	DC up to 3 GHz	3 GHz up to 6 GHz
Maximum	0.5 dB	0.8 dB
Typical return loss	DC up to 3 GHz	3 GHz up to 6 GHz
Minimum	20 dB	14 dB



6 GHz | LSC

Electrical specifications

Temperature [°C]	-45°+100°	
Current Internal [A]	0.1	
Current Circular [A]	0.5	
Impedance [Ohm]	50	
Frequency [GHz]	6	

Mechanical specifications

	Signal	Ground
Preload (cN)	95	240
Spring force at nt (cN ±20%)	120	360
Nominal travel (mm)	0.5	2.0
Maximum travel (mm)	0.8	3.0

Materials and plating

Contact Signal	BeCu	gold plated
Contact Ground	Brass	gold plated
Barrel	Brass	gold plated
Spring SIGNAL	Spring steel	gold plated
Spring GROUND	Stainless steel	unplated
Flange	Brass	nickel plated

Accessories

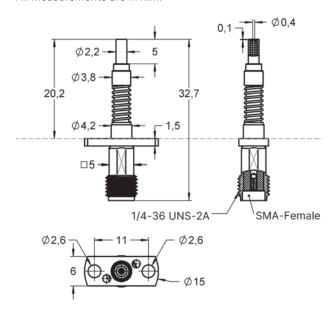
Interface	SMA Female	see page 130

Order code Product name

1024467 HF66LSC016G480SMAfF

Series drawing

All measurements are in mm.



Radio Frequency perfomance

Typical insertion loss	DC up to 3 GHz	3 GHz up to 6 GHz
Maximum	0.4 dB	0.6 dB
Typical return loss	DC up to 3 GHz	3 GHz up to 6 GHz
Minimum	19 dB	16 dB



HF66 18 GHz | SMP Male

Electrical specifications

Temperature [°C]	-45°+100°	
Current Internal [A]	0.1	
Current Circular [A]	0.5	
Impedance [Ohm]	50	
Frequency [GHz]	18	

Mechanical specifications

	Signal	Ground
Preload (cN)	95	240
Spring force at nt (cN ±20%)	120	360
Nominal travel (mm)	0.5	2.0
Maximum travel (mm)	0.8	3.0

Materials and plating

Contact Signal	BeCu	gold plated
Contact Ground	Brass	gold plated
Barrel	Brass	gold plated
Spring SIGNAL	Spring steel	gold plated
Spring GROUND	Stainless steel	unplated
Flange	Brass	nickel plated

Accessories

Interface	SMA Female	see page 130

Order code Product name

1039136 HF66SMPm0118G480SMAfF

Series drawing

All measurements are in mm.

